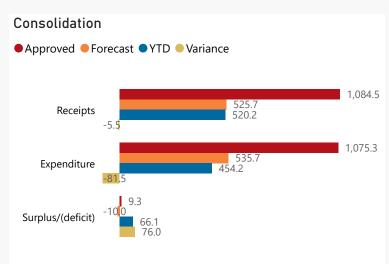
#### Overview - Public Entities Quarterly Reporting

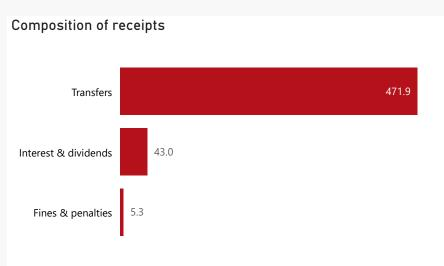
Approved receipts Approved spending
1,084.5 48.0% 1,075.3 42.2%

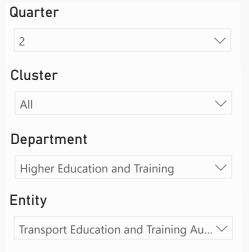
Surplus/(deficit)
9.3

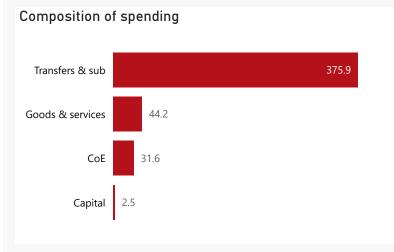
















### **Public Entities Receipts**

Approved sales of G&S

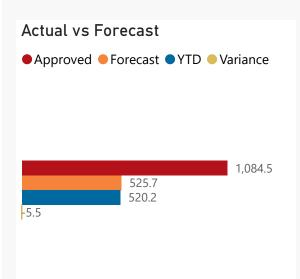
Approved transfers

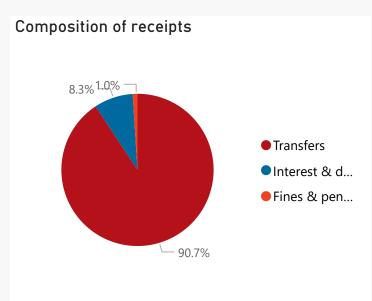
(Blank) (Blank)

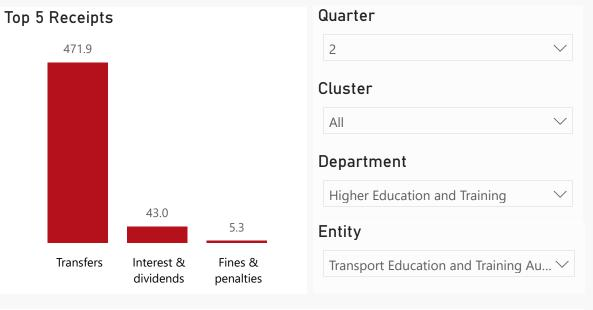
997.4 47.3%

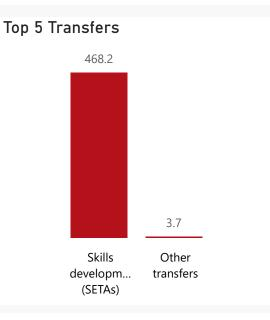
R billion
R million
R thousand

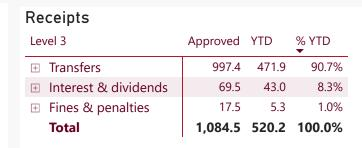















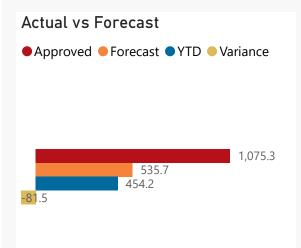
## **Public Entities Spending**

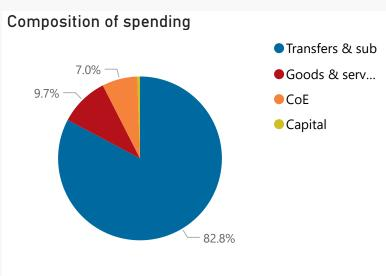
Approved CoE 85.1 37.2% Approved G&S 60.8 72.6%

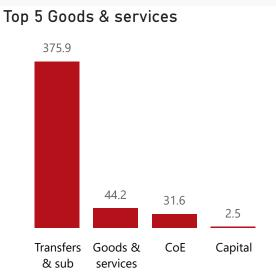
Approved transfers 2,169.0 48.0%

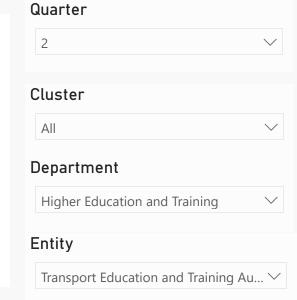
R billion
R million
R thousand











# Capital assets YTD Forecast



#### **Spending**

Level 3	Approved	YTD	% YTD ▼
	924.9	375.9	82.8%
⊞ Goods & services	60.8	44.2	9.7%
⊕ CoE	85.1	31.6	7.0%
	4.5	2.5	0.5%
Total	1,075.3	454.2	100.0%



Transport Education and Training Auth... 454.2